

# Data sheet

# Servo-operated 2/2-way solenoid valves with isolating diaphragm Type EV222B



EV222B is an indirect servo-operated solenoid valve programme for use in connection with contaminated or aggressive media. Valve body in stainless steel, isolating diaphragm protecting the solenoid system against impurities, build in pilot filter, replaceable equalizing orifice, enclosures up to IP67 ensure a reliable and satisfaction function.

## Features

- Differential pressure: Up to 10 bar
- Viscosity: Up to 50 cSt
- Ambient temperature: Up to 60 °C
- Coil enclosure: Up to IP67
- Isolating diaphragm
- Water hammer damped
- Built in filter for protection of pilot system
- Stainless steel valve body

- DN 15 DN 50
- Thread connection: From G  $\frac{1}{2}$  G 2
- NC versions only

IC.PD.200.F5.02 / 520B6689



# Stainless steel valve body, NC



Connection ISO 228/1	Seal material	Orifice size [mm]	K <sub>V</sub> - value [m³/h]	Differential pressure min. to max. [bar]	Media temperature min. to max. [°C]	Code number
G 1/2	FKM 1)	15	4	0.3 – 10	0 – 50	032U8526
G 3/4	FKM 1)	20	8	0.3 – 10	0 – 50	032U8527
G 1	FKM 1)	25	11	0.3 – 10	0 – 50	032U8528
G 1 1/4	FKM 1)	32	18	0.3 – 10	0 – 50	032U8529
G 1 ½	FKM 1)	40	24	0.3 – 10	0 – 50	032U8530
G 2	FKM 1)	50	40	0.3 – 10	0 – 50	032U8531

<sup>&</sup>lt;sup>1</sup>) Suitable for oil and air.

## **Technical data**

Main type	EV222B 15	EV222B 20	EV222B 25	EV222B 32	EV222B 40	EV222B 50
Time to open [ms] 1)	40	40	300	1000	1500	5000
Time to close [ms] 1)	350	1000	1000	2500	4000	10000

<sup>&</sup>lt;sup>1</sup>) The times are indicative and apply to water. The exact times will depend on the pressure conditions. Closing times can be changed by replacement of the equalizing orifice.

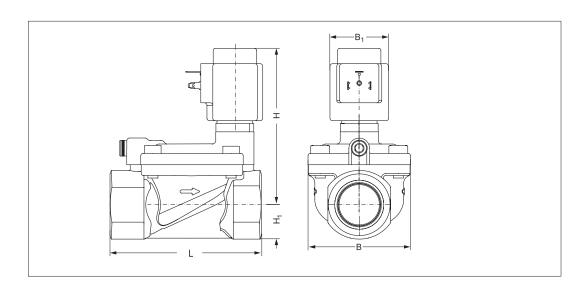
Туре	EV222B					
Installation	Vertical solenoid system is recommended.					
Nominal pressure	PN10					
Max. test pressure	16 bar	16 bar				
Ambient temperature	Max. 60 °C (depending on coil type, see coil data sheet)					
Viscosity	Max. 50 cSt					
Materials	Valve body:	Stainless steel	W.no. 1.4581 / AISI 318			
	Flange for isolationg diaphragm:	Stainless steel	W.no. 1.4581 / AISI 318			
	Diaphragm plate:	Stainless steel	W.no. 1.4581 / AISI 318			
	Isolationg diaphragm:	FKM	-			
	Main diaphragm:	FKM	-			
	O-rings:	FKM	-			
	Close spring:	Stainless steel	W.no. 1.4310 / AISI 301			
	Fluid above isolationg diaphragm: Silicone oil –		-			



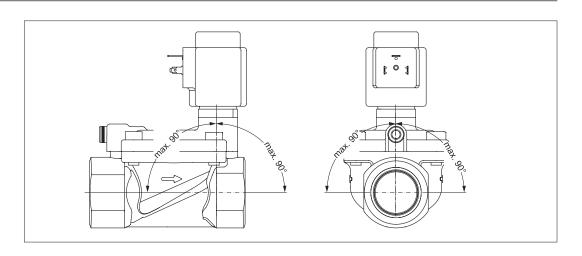
# Dimensions and weight

		В	B <sub>1</sub> [mm]	Coil type	н	Н.	Weight without
Туре	[mm]	[mm]	BB / BE	BG	[mm]	[mm]	coil [kg]
EV222B 15	80	52	46	68	104	15	0.8
EV222B 20	90	58	46	68	108	18	1.0
EV222B 25	109	70	46	68	118	22	1.4
EV222B 32	120	82	46	68	125	27	2.0
EV222B 40	130	95	46	68	134	32	3.2
EV222B 50	162	113	46	68	140	37	4.3

## **Dimensions**



# Mounting angle





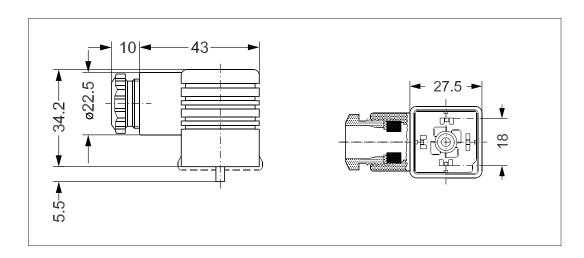
# Below coils can be used with EV222B

Coil	Туре	Power consumption	Enclosure	Features
BB, clip on		10 W AC 18 W DC	IP00 with spade connector	IP20 with protective cap, IP65 with cable plug
	BE, clip on	10 W AC 18 W DC	IP67	With terminal box
Confession of the Confession o	BG, clip-on	12 W AC 20 W DC	IP67	With terminal box

# Accessories: Cable plug

Application	Code number
GDM 2011 (grey) cable plug according to DIN 43650-A PG11	042N0156

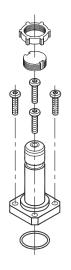




## Solenoid valves, type EV222B



# Isolating diaphragm kit



Seal material	Code number
EPDM <sup>1)</sup>	042U1009
FKM <sup>2)</sup>	042U1010

 EPDM is recommended for water. Media temperature: -20 - 50 °C.
 Media temperature: 0 - 50 °C.



The isolating diaphragm design ensures that no fluid enters the armature area, which gives the following advantages:

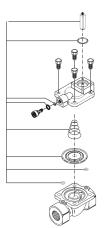
The valve is resistant to aggressive fluids, impurities in the fluid and to calcarous and scale deposits.

### The kit contains:

Assembled isolating unit O-ring 4 screws Locking button Nut for the coil

Diaphragm spare parts kit, NC (for complete spare parts ki

(for complete spare parts kit, the isolating diaphragm kit must be ordered separately)



Туре	Seal material	Code number
EV222B 15	FKM	032U6326
EV222B 20	FKM	032U6327
EV222B 25	FKM	032U6328
EV222B 32	FKM	032U6329
EV222B 40	FKM	032U6330
EV222B 50	FKM	032U6331

## The kit contains:

Locking button and nut for the coil Armature with valve plate and spring (not to be used for EV222B)

O-ring for the actuator

 $2\ \mbox{O-rings}$  for the equalizing orifice

Spring and diaphragm

2 O-rings for the pilot system





### **Function, NC**

- 1. Armature spring
- 2. Armature
- 3. Isolating diaphragm
- 4. Pilot orifice
- 5. Diaphragm
- 6. Main orifice
- 7. Equalizing orifice
- 8. Coil
- 9. Spring

## 2/2-way servo-operated

When voltage is applied to the coil (8), the armature (2) with the isolating diaphragm (3) is lifted clear of the pilot orifice (4) and the diaphragm (5) is lifted by the fluid pressure - the main orifice (6) opens.

When voltage is disconnected the isolating diaphragm (3) is pressed down against the pilot orifice (4) by the armature spring (1) and pressure is built up above the diaphragm (5) via the equalizing orifice (7). The main orifice is closed by the fluid pressure and the spring (9). The isolating diaphragm keeps the medium away from the actuator.

The space above the isolating diaphragm is filled up with silicone oil.