SIEMENS



DM1101 / DM1103 / DM1104 DM1103-L / DM1103-S AlgoRex Synova™

Manual call points Manual release button and emergency stop button

CE

collective/SynoLINE600

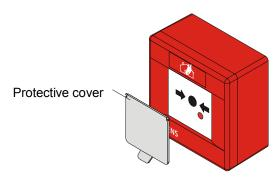
- Manual call point to all fire detection system control units with collective/SynoLINE600 detector evaluation
- Manual call point DM1101 with direct operation
- Manual call point DM1103 with indirect operation and DM1104 with direct operation
- Manual release button DM1103-L and emergency stop button DM1103-S for gas extinguishing system
- Two-wire installation

Environmental

- Ecologically processing
- Recyclable materials
- Electronic and synthetic material simple separable
- Characteristics
- Protected electronic
- Alarm indicator (LED) built-in

Manual call point DM1101

A protective cover FDMC291 (accessory) protects the manual call point from unintentional glass break.



• Function

- Direct alarm actuation by pushing in the glass plate
- By replacing the glass plate the push button is set back and the device is ready for operation again.

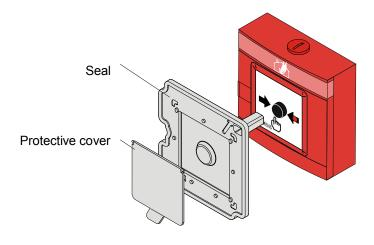
Application

- For the immediate manual actuation of an alarm
- For indoor and outdoor application
- For surface- and recess-mounted feed lines in easily accessible places

Manual call point DM1103 / DM1104

A protective cover DMZ1197-AC (accessory) protects the manual call point from unintentional glass break.

A seal DMZ1197-AD (accessory) protects the manual call point in wet applications.



• Function DM1103

- Indirect alarm actuation by pushing in the glass plate and pressing the push button
- To replace the glass plate, open the housing door with the key. The push button must be set back before closing the door again.

• Function DM1104

- Direct alarm actuation by pushing in the glass plate
- To replace the glass plate, open the housing door with the key, upon closing the door the button is reset

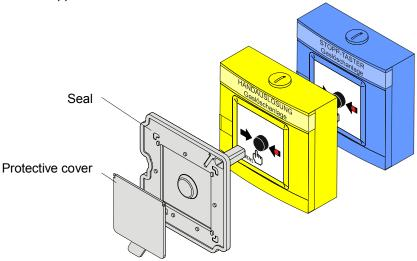
Application

- For the immediate manual actuation of an alarm
- For indoor and outdoor application, equally suited for wet, humid and dusty areas
- For surface- and recess-mounted feed lines in easily accessible places

Manual release button DM1103-L (yellow) and emergency stop button DM1103-S (blue)

A protective cover DMZ1197-AC (accessory) protects the manual release and emergency stop button from unintentional glass break.

A seal DMZ1197-AD (accessory) protects the manual release and emergency stop button in wet applications.



• Function DM1103-L

- Indirect extinguishing release by pushing in the glass plate and pressing the push button
- To replace the glass plate, open the housing door with the key. The push button must be set back before closing the door again

• Function DM1103-S

- Indirect stop function by pushing in the glass plate and pressing the push button, as soon as the button is not any longer pressed (self reset), the stopped extinguishing release will continue.
- To replace the glass plate, open the housing door with the key.

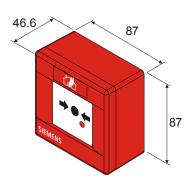
Application

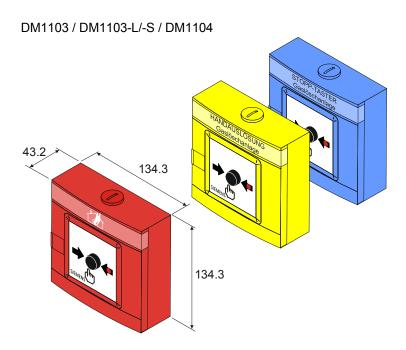
- For the immediate manual actuation and for the stop function of a gas extinguishing
- For indoor and outdoor application, equally suited for wet, humid and dusty areas
- For surface- and recess-mounted feed lines in easily accessible places

- For recess mounted feed lines, break out the break-out point in the housing bottom
- For surface-mounted feed lines to the DM1101, a hole must be drilled into the top or bottom of the detector housing (marking), use at max. cable gland M20
- For surface-mounted feed lines to the DM1103, DM1103-x / DM1104 the housing is equipped with opening at the top and bottom, with sealing studs for M20 cable glands or locking plug

Dimensions

DM1101





Technical data DM1101 / DM1103 / DM1104

	DM1101	DM1103 / DM1104
Operating voltage	DC 1626 V	DC 1626 V
Max. current, permanent	60 mA	60 mA
Max. pulsed current	100 mA	100 mA
Terminal block	0.281.5 mm ²	0.281.5 mm ²
Operating temperature	-25+70 °C	-25+70 °C
Storage temperature	-30+75 °C	-30+75 °C
Humidity (no condensation)	≤95 % rel.	≤95 % rel.
Connection factor KMK	1	1
Color	red, ~RAL 3000 / blue, ~RAL 5005	red, ~RAL 3000 / blue, ~RAL 5005
	yellow, ~RAL 1023 / green, ~RAL 6024	yellow, ~RAL 1023 / green, ~RAL 6024
Protection category IEC 60529	IP44	IP54
with seal DMZ1197-AD	-	IP65
Standards	EN 54-11	EN 54-11
Approvals	DM1101	DM1103 DM1104
- VdS	-	G295036 G299068
_ LPCB	+	– 531j/02
System compatibility	Compatible to all fire dete	ction system control units
with collective/SynoLINE600 detector evaluation		

08 (€ 0786	DM1101	Siemens Switzerland Ltd; Gubelstrasse 22 CH-6301 Zug Technical data: see doc. 007904		
DM1101 - Manual callpoint for use in fire detection and fire alarm systems installed in buildings.				
305/2011/EU (CPR): EN 54-11 ; 2014/30/EU (EMC): EN 50130-4 / EN 61000-6-3				
The declared performance and conformity can be seen in the Declaration of Performance (DoP) and the EU Declaration of Conformity (DoC), which is obtainable via the Customer Support Center: Tel. +49 89 9221-8000 or http://siemens.com/bt/download				
DoP No.: 0786-CPR-20498; DoC No.: CED-DM1101				

08 (€ 0786	DM1103	Siemens Switzerland Ltd; Gubelstrasse 22 CH-6301 Zug Technical data: see doc. 001720		
DM1103 - Manual callpoint for use in fire detection and fire alarm systems installed in buildings.				
305/2011/EU (CPR): EN 54-11 ; 2014/30/EU (EMC): EN 50130-4 / EN 61000-6-3 ; 2011/65/EU (RoHS): EN 50581				
The declared performance and conformity can be seen in the Declaration of Performance (DoP) and the EU Declaration of Conformity (DoC), which is obtainable via the Customer Support Center: Tel. +49 89 9221-8000 or http://siemens.com/bt/download				
DoP No.: 0786-CPR-20499; DoC No.: CED-DM1103				

08 (€ 0786	DM1104	Siemens Switzerland Ltd; Gubelstrasse 22 CH-6301 Zug Technical data: see doc. 001721
DM1104 - Mai	nual callpoint for use in fire detection and fire alarm system	s installed in buildings.
305/2011/EU (CPR): EN	N 54-11 ; 2014/30/EU (EMC): EN 50130-4 / EN 61000-6-3	; 2011/65/EU (RoHS): EN 50581
The declared performance and conformity obtainable via the	ry can be seen in the Declaration of Performance (DoP) and e Customer Support Center: Tel. +49 89 9221-8000 or http:/	d the EU Declaration of Conformity (DoC), which is //siemens.com/bt/download
	DoP No.: 0786-CPR-20500; DoC No.: CED-DM110	04

Details for ordering DM1101 / DM1103 / DM1104

	Туре	Part no	Designation	Weight
DM1101	FDMH291-R	A5Q00002217	Housing red, with key	0.089 kg
	FDMH291-Y	A5Q00004979	Housing yellow, with key	0.089 kg
	FDMH291-B	A5Q00004980	Housing blue, with key	0.089 kg
	FDMH291-G	A5Q00004981	Housing green, with key	0.089 kg
	DMA1101	A5Q00005578	Switching unit	0.045 kg
Accessories	FDMC291	A5Q00001644	Protective cover	0.010 kg
	_	A5Q00004478	Metal screwed cable gland M20 x 1.5	0.039 kg
		A5Q00004479	Back nut M20 x 1.5	0.006 kg
Spare parts	FDMG291	A5Q00002122	Glass	0.006 kg
	FDMK291	A5Q00001643	Key with cover	0.030 kg
DM1103 / DM1104	DMA1192-AA	BPZ:5222870001	Housing red, with glass and key	0.256 kg
	DMA1192-AB	BPZ:5464250001	Housing blue, with glass and key	0.256 kg
	DMA1192-AC	BPZ:5464120001	Housing yellow, with glass and key	0.256 kg
	DMA1192-AD	BPZ:5090190001	Housing green, with glass and key	0.256 kg
	DMA1103D	A5Q00004470	Switching unit to DM1103	0.067 kg
	DMA1104D	A5Q00005925	Switching unit to DM1104	0.070 kg
Accessories	DMZ1197-AC	BPZ:5223550001	Protective cover	0.012 kg
	DMZ1197-AD	BPZ:5470680001	Seal for wet areas	0.023 kg
		A5Q00004478	Metal screwed cable gland M20 x 1.5	0.039 kg
		A5Q00006735	Locking plug red, M20 x 1.5 (1 hole)	0.007 kg
		A5Q00010055	Locking plug red, M20 x 1.5 (2 holes)	0.007 kg
Spare parts	DMZ1196-AC	BPZ:4942050001	Glass	0.016 kg
	DMZ1195	BPZ:4851910001	Key	0.003 kg

Technical data DM1103-L / DM1103-S

	DM1103-L	DM1103-S Application with AlgoRex/SIGMASYS	DM1103-S Application with XC10
Operating voltage	DC 1626 V	DC 1626 V	DC 5 V
Max. current, permanent	60 mA	60 mA	5 mA
Max. pulsed current	100 mA	100 mA	_
Terminal block	0.281.5 mm ²	0.281.	5 mm ²
Operating temperature	-25+70 °C	-25+	70 °C
Storage temperature	-30+75 °C	-30+	75 °C
Humidity (no condensation)	≤95 % rel.	≤95 %	rel.
Connection factor KMK	1	1	
Color	yellow, ~RAL 1023	blue, ~RA	L 5005
Protection category IEC 60529	IP54	IP5	4
with seal DMZ1197-AD	IP65	IP6	5
Standards	EN12094-3	EN120	94-3
Approvals			
- VdS	G206029	G206	030
System compatibility	Compatible to all fire	detection systems with ga	s extinguishing

06 (€ 0786	DM1103-L	Siemens Switzerland Ltd; Gubelstrasse 22 CH-6301 Zug Technical data: see doc. 009370	
DM1103-L - Electrical	I triggering device for use in fire detection and fire alarm s	ystems installed in buildings.	
305/2011/EU (CPR): EN 12094-3 ; 2014/30/EU (EMC): EN 50130-4 / EN 61000-6-3 ; 2011/65/EU (RoHS): EN 50581			
The declared performance and conformity can be seen in the Declaration of Performance (DoP) and the EU Declaration of Conformity (DoC), which is obtainable via the Customer Support Center: Tel. +49 89 9221-8000 or http://siemens.com/bt/download			
DoP No.: 0786-CPR-20217; DoC No.: CED-DM1103-L			

06 C E	0786	DM1103-S	Siemens Switzerland Ltd; Gubelstrasse 22 CH-6301 Zug Technical data: see doc. 009370
	DM11	03-S - Electrical stop device for use in fire detection and fire alarm system	ns installed in buildings
	305/2011/EU	(CPR): EN 12094-3 ; 2004/108/EC (EMC): EN 50130-4 / EN 61000-6-3 ; 2	2011/65/EU (RoHS): EN 50581
Declared performance and conformity can be seen in the Declaration of Performance and the EC Declaration of Conformity, which is obtainable via the Customer Support Center: Tel. +49 89 9221-8000 or http://siemens.com/bt/download			
		DoP No.: 0786-CPR-20218; DoC No.: CED-DM1103-S	

Details for ordering DM1103-L / DM1103-S

MANUAL RELEASE complete for gas extinguishing system MANUAL RELEASE complete for gas extinguishing system MANUAL RELEASE complete for gas extinguishing system MANUAL RELEASE gas extinguishing system, 2 locking plugs M20 x 1.5 (2 holes) EMERGENCY STOP DM1103-S A5Q00014486 Housing yellow DMA1192-AC, switching 0.344 kg unit DMA1103D (lock in), inscription plate with DMA1103D (lock in), inscription plate w		Туре	Part no	Designation	Weight
·	plete for gas extinguishing	DM1103-L	A5Q00017630	unit DMA1103D (lock in), inscription plate MANUAL RELEASE gas extinguishing system, 2 locking plugs	0.344 kg
guishing system EMERGENCY STOP gas extinguishing system, 2 locking plugs M20 x 1.5 (2 holes)	complete for gas extin-	DM1103-S	A5Q00014486	unit spec. (self reset), inscription plate EMERGENCY STOP gas extinguishing system, 2 locking plugs M20 x 1.5	0.350 kg
Accessories DMZ1197-AC BPZ:5223550001 Protective cover 0.012 kg	Accessories	DMZ1197-AC	BPZ:5223550001	Protective cover	0.012 kg
DMZ1197-AD BPZ:5470680001 Seal for wet areas 0.023 kg		DMZ1197-AD	BPZ:5470680001	Seal for wet areas	0.023 kg
 A5Q00004478 Metal screwed cable gland M20 x 1.5 0.039 kg 		_	A5Q00004478	Metal screwed cable gland M20 x 1.5	0.039 kg
 A5Q00010055 Locking plug red, M20 x 1.5 (2 holes) 0.007 kg 			A5Q00010055	Locking plug red, M20 x 1.5 (2 holes)	0.007 kg
Spare parts DMZ1196-AC BPZ:4942050001 Glass 0.016 kg	Spare parts	DMZ1196-AC	BPZ:4942050001	Glass	0.016 kg
DMZ1195 BPZ:4851910001 Key 0.003 kg		DMZ1195	BPZ:4851910001	Key	0.003 kg

Siemens Switzerland Ltd
Building Technologies Division
International Headquarters
Gubelstrasse 22
CH-6301 Zug
Tel. +41 41 724 24 24
www.siemens.com/buildingtechnologies

© Siemens Switzerland Ltd, 2015
Technical specifications and availability subject to change without notice.

 Document no.
 007980_q_en_- Manual S11 / FD-C

 Edition
 2017-05-31
 Section 2 / 3