

Cerberus[™] PRO

Test units and accessories FDUL221, DX791, RE6, REF8, REF8-S, REF8-C, RE8, RE8-S, RE8-C, RE7T, RE8ST, RE8STCO, RE8-CO, RE7T-x, RE10, FDUM29x, FDLU291, LE3, StabexHF



Test units to test detectors and detector lines for FS720 fire detection installations.

- Detector exchanger DX791 for the efficient installation and removal of Cerberus point detectors
- Line tester FDUL221 for diagnosing detector lines
- Detector tester RE6 for use with environmentally-friendly test gas REF8, REF8-S, REF8-C
- Detector tester RE7T with hot air generator, RE8ST with smoke capsule RE8-S, RE8ST-CO with smoke capsule RE8-S, capsule RE8-CO, and CO capsule
- Detector tester RE10 for undertaking a function check on linear smoke detectors
- Telescope rods FDUM291/292 for extending detector exchangers and other testers



Line tester FDUL221

Properties

- 4-line display with 20 characters per line
- Menu-guided operation
- Supply with battery or via network adapter
- Possible to update the device software (firmware) via the MCL-USB adapter (radio) FDUZ227 and via a PC
- Environmentally friendly processing
- Reusable materials
- Electronic parts and synthetic materials can be easily separated

Function


Different functions can be called up, e.g.,:

- Number of devices found at A and B connection
- Line errors found, location of the line error
- Short-circuit, open line, ground fault with indication of which conductor/s
- Total resistance is too high and/or charge voltage at the line end is too low
- Data transmission fault due to line capacitance being too high
- Browsing from detector to detector with screen displaying type and serial number
- Display of branches and choice of branch for scrolling
- Activating the internal alarm indicator of the selected detector and recognizing the connected alarm sounder
- Extended operation and functionality on PC with line tester software FXS2017
- The line tester software FXS2017 is included in the scope of delivery of the line tester FDUL221.

Nr	Topology	Туре	ID	Errors	Customer Text	Out A Out B Out C Out D
1 2 3 4	A ا ب ج ج ج ب	OP720 FDM221 OH720 DBS720 OOHC740	00126D4 45F9E89 001168A 490D001		read using FDUL221	Device ID: 4B73671 COH740 Multi criteria fire detector ES: 4 SW: 66 Subtype: 0 Channel: Product channel only
5	њ÷	00H740	4B73671			D-Bus Address: 1 Resistance: Ra: 1.8Ω Rb: 2.6Ω
6 7 8 9 10	6 4 OH720 001296C 7 Image: Im	001296C 45F9E73 Status 0000806 • Of 45C61B9 • De	 Status OK Device operation time is less than 120 days 			
						Edit Customer Text:
Chr	t Scan					

Line tester software FXS2017

The line tester FDUL221 is a universal device for the final testing of fully installed C-NET fire detector lines if a control panel is not connected. The device is used to search for errors for the electrician, installer, or service technician.



- 1 On/Off button
- 2 USB connection
- 3 Connection of a loop or stub line
- 4 Shielding

- 5 2x terminal strips for the detector line
- 6 Network adapter
- 7 Display
- 8 Battery compartment on the underside for 2x 9 V lithium batteries



Scope of delivery for FDUL221

Detector exchanger DX791, adapter FDUD491

Properties

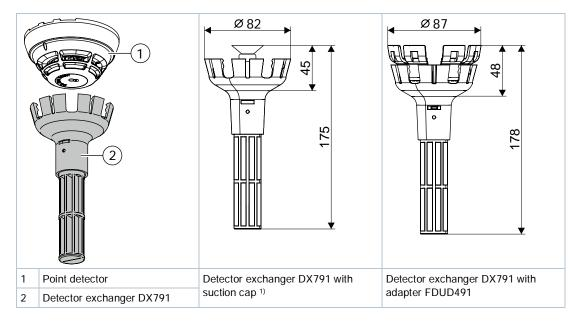
- Lightweight, robust design, made from reusable, environmentally friendly material
- Possible to exchange the detector without a ladder or scaffolding up to a room height of 8 m with the help of the telescope rods
- The point detector can be held in all positions. This makes it easier to work efficiently
- Compatible with
 - Telescope rods FDUM291/292
 - Previous straight connectors VR10/11/12/13
 - MP/MT handles and straight connectors

Function

Efficient installation and removal of the point detectors below.

Adapter FDUD491 is an accessory part for detector exchanger DX791, which serves to install and remove point detectors OOH740 and OOHC740.

Installation/removal with detector exchanger DX791	Installation/removal with detector exchanger DX791 and adapter FDUD491
OH720	OOH740
OP720	OOHC740
HI720	
HI722	



¹⁾ The suction cap is used to attach and remove the detector dust cap to and from the detector.



- The detector tester RE6 is used together with a test gas can REF8, REF8-S, or REF8-C. It is designed to test optical smoke detectors, ionization detectors, and CO detectors.
- The detector tester is positioned over the detector for the testing process. Brief pressure causes the test gas to flow into the measuring chamber of the detector and therefore simulate the presence of fire aerosols. After a short period of time, the detector responds and triggers the alarm.
- REF8 and REF8-S are environmentally-friendly test gases and comply with strict environmental regulations. They do, however, contain flammable substances. REF8 is used for the temperature range 0...+40 °C and REF8-S for -20...+40 °C in dry and damp conditions. REF8-S is mainly used for temperatures below 0 °C or for point detectors that only trigger the alarm when there is a high level of smoke density or after longer signal integration.
- REF8-C is used to test the CO functionality of detectors with a CO sensor. REF8-C can be used in dry and damp conditions at temperatures between -20 °C and +50 °C.

When transporting, e.g., in a car, we recommend protecting the detector tester and the test gas cans from heat.

Please observe the notices on the detector tester for operation.

Detector tester RE7T – Solo461 heat detector tester kit



The heat detector tester kit consists of

- 1x heat detector tester
- 2x rechargeable batteries
- 1x charger with 12 V connection cable
- 2x mains cables AC 110/120-220/240 V.

The heat detector tester contains a hot air generator. The heat detector tester is positioned over the detector for the function check. The hot air emitted heats the detector which triggers this alarm.

In high rooms, detectors positioned at an angle can be reached and tested using adapters and telescope rods.

The adapter RE7T-A and telescope rods FDUM291/292 must be ordered separately.

The heat detector tester must not be used in electrical switching stations or areas where there is a danger of explosion.



The test kit RE8ST consists of

- 1x Testifire 1001-101 tester
- 1x RE8-S smoke capsule
- 2x rechargeable batteries
- 1x charger with 12 V connection cable
- 2x mains cables AC 110/120-220/240 V
- 1x USB cable.

The detector tester contains a smoke capsule. The detector tester is positioned over the detector for the function check. The smoke that is emitted triggers an alarm. In high rooms, detectors positioned at an angle can be reached and tested using adapters and telescope rods.

The adapter RE7T-A and telescope rods FDUM291/292 must be ordered separately.

The detector tester must not be used in electrical switching stations or areas where there is a danger of explosion.

i



The test kit RE8STCO consists of

- 1x Testifire 2001-101 tester
- 1x RE8-S smoke capsule
- 1x RE8-CO CO capsule
- 2x rechargeable batteries
- 1x charger with 12 V connection cable
- 2x mains cables AC 110/120-220/240 V
- 1x USB cable.

The detector tester contains a smoke capsule or CO capsule. The detector tester is positioned over the detector for the function check. The smoke or gas that is emitted triggers an alarm.

In high rooms, detectors positioned at an angle can be reached and tested using adapters and telescope rods.

The adapter RE7T-A and telescope rods FDUM291/292 must be ordered separately.

i

The detector tester must not be used in electrical switching stations or areas where there is a danger of explosion.

RE7T-A – Solo719 adapter for FDUM29x



Mounting adapter for the detector testers RE7T, RE8ST, and RE8STCO on the telescope rods FDUM291 and FDUM292

RE7T-B – Solo760 battery



Battery as spare part

RE7T-C – Solo725 charger



Charger as spare part for charging the batteries RE7T-B

RE8-S smoke capsule for RE8ST and RE8STCO



RE8-CO CO capsule for RE8STCO



Properties

- Light and robust yellow plastic pipes non-conductive material.
- Plastic sockets and friction bearings ensure that the pipes run into each other easily.
- Quick spring-type locking mechanisms allow continuous adjustment of the length.
- The pipes can be extended to their maximum length. A stop is used to prevent them from extending further.
- Previous testers can be used.
- The telescope rods cannot be extended.

A WARNING
Falling objects
Danger of injury
 Always wear a hardhat when working with telescope rods.

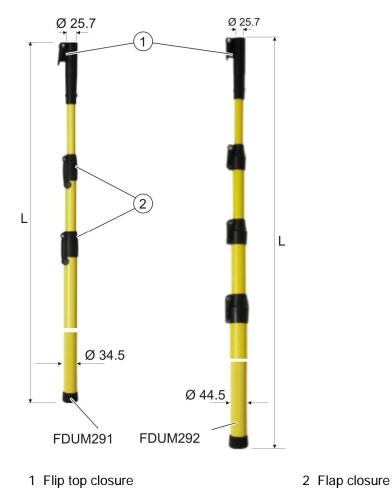
Marking Approaching or touching live lines	
	Only use testers with telescope rods in volt-free areas.


FDUM291

- Light telescope rod for all applications in rooms up to 5.5 m high
- Flap closure for continuous adjustment of the length
- Three-part telescope with tri-oval pipes as practical grip
- Twisting the pipe in the opposite direction is not possible
- Weight: 1.2 kg without tester fitted
- Retracted length 1.6 m, extended length 4.2 m

FDUM292

- Long and robust telescope rod for all applications in rooms up to 8 m high
- Flip top closure for continuous adjustment of the length
- Sturdy four-sided telescope with round pipes
- Weight: 3.4 kg without tester fitted
- Retracted length 2.1 m, extended length 7.3 m





• For undertaking a function check on the linear smoke detectors. The alarm test filter TF04 is inserted into the detector tester in accordance with the type of detector to be tested.

An alarm test filter is also included in the adjustment kit FDLU291.

• For testing, the detector tester is held in front of the detector lens in the IR beam. The detector responds after a few seconds.

Adjustment kit FDLU291



The adjustment kit is used for commissioning the linear smoke detector FDL241-9. The lens of the linear smoke detector can be efficiently aligned to the reflector by one man.

Scope of delivery:

- Case with adjustment device
- Alarm test filter
- Visor
- Magnet
- Spiral cable
- MC link cable
- 9 V battery
- Suspension fixture with cable grippers and chain



The test lamp LE3 is used to test the function of all flame detectors over distances up to 10 m. It is housed in a transportable case together with the required accessories. In addition, the case enables the test lamp to be kept in a dust-free condition.

The quartz-halogen lamp used creates an intense ray of light. This helps to align the lamp on the detector which is to be tested. During the detector test, the ray of light is modulated. The luminous intensity can be set in accordance with the distance.

The power is supplied by a rechargeable battery. Since the color of the light depends on the charge state of the battery, it must always be charged in buffer mode. A special charger is available for this.



Use of test lamps in areas at risk of explosion Risk of explosion

• Do not use the test lamp LE3 in areas at risk of explosion.

Test lamp Stabex HF



The test lamp Stabex HF is used to test the function of intrinsically safe flame detectors in zone 1 or 2 areas at risk of explosion.

The lamp is used directly in front of the detector for the test. The ray of light must be pulsed with the sliding switch at half-second intervals.



A WARNING

Opening test lamps in areas at risk of explosion Risk of explosion

• Do not open the test lamp Stabex HF in areas at risk of explosion.

Technical data

Line tester FDUL221		
Supply voltage	Min. DC 10 V, max. DC 30 V	
Battery or via	2 x 9 V	
Network adapter	AC 240 V / DC 24 V, 625 mA	
Power consumption during measurement	Depends on the number of devices and the display backlight	
Detector line voltage:		
C-NET (FS720)	DC 32 V	
C-NET	DC 28 V	
Max. detector key figures (MK) per line:		
MK with network adapter	Min. 550	
MK with battery	Min. 150	
Operating temperature	-25+40 °C	
Storage temperature without battery	-30+75 °C	
Storage temperature with battery	-25+60 °C	
Air humidity (no condensation permitted)	≤95 % rel.	

Detector exchanger DX791		
Dimensions (Ø x H):		
With suction cap	82 x 175 mm	
With adapter FDUD491	87 x 178 mm	

Detector tester RE6		
Operating temperature:		
REF8	0+40 °C	
REF8-S	-20+40 °C	
REF8-C	-20+50 °C	
Storage temperature	-20+40 °C	
Number of detector tests; dependent on detector type	Max. 400	

Heat detector tester RE7T		
Operating temperature	5+45 °C	
Storage temperature	-10+50 °C	
Air humidity (no condensation permitted)	≤95 % rel.	
Voltage	Auto: DC 12 V Mains: AC 110/120-220/240 V	
Charging time	Approx. 1 hour per battery	

Detector tester RE8ST/RE8STCO		
Operating temperature	5+45 °C	
Storage temperature	-10+50 °C	
Air humidity (no condensation permitted)	≤95 % rel.	
Voltage	Auto: DC 12 V	
	Mains: AC 110/120-220/240 V	
Charging time	Approx. 1 hour per battery	

Adjustment kit FDLU291		
Dimensions of the adjustment device	120 x 65 x 22 mm	

Test lamp LE3		
Power consumption	50 W	
Modulation frequency	4 Hz	
Max. distance for alarm activation	10 m	
Measuring capacity with charged battery and max. distance Number of detectors	~ 50	
Operating and storage temperature	-20+45 °C	
Areas of use	Areas not at risk of explosion	
Incandescent lamp	Halogen 12 V / 50 W	
Battery	12 V / 7 Ah, lead, gas tight	
Charging time	Min. 16 h	
Mains connection charger	AC 220 / 240 V, 5060 Hz	
Dimensions:		
Test lamp	178 x 180 x 369 mm	
Battery	153 x 103 x 67 mm	

Test lamp Stabex HF		
Max. distance for alarm activation	A few cm	
Operating and storage temperature	-20+40 °C	
Explosion protection	II 2 G EEx ib e IIC T4	
Ex approval	PTB 98 ATEX 2062	
Areas of use	Zones 1 and 2	
Protection category	IP65	
Incandescent lamp	Halogen 2.8 V / 0.5 A	
Battery	2x alkali batteries 1.5 V Mono cell UM-1	

CE	STABEX HF	Siemens Switzerland Ltd, Gubelstrasse 22 CH-6301 Zug Technical data: see doc. A6V10248358
STABEX HF - Stabex HF Hand lamp. Test equ	ipment for use in fire detection and fire	e alarm systems installed in buildings.
2014/34/EU (ATEX): EN 60079-0 / EN 60	0079-7 / EN 60079-11 / EN 60079-31 ;	2011/65/EU (RoHS): EN 50581
The declared conformity can be seen in the EU Decla Tel. +49 89 92	aration of Conformity (DoC), which ist of 221-8000 or http://siemens.com/bt/dow	
	DoC: No.: CED-STABEX_HF	
CE	LE3	Siemens Switzerland Ltd, Gubelstrasse 22 CH-6301 Zug Technical data: see doc. 000252
LE3 - Test lamp. Test equipment for	use in fire detection and fire alarm sys	stems installed in buildings.
2014/30/EU (EMC): EN 50130-4 / EN 6	31000-6-3 / EN 61010-1 / EN 55024 ; 2	2011/65/EU (RoHS): EN 50581
The declared conformity can be seen in the EU Decla Tel. +49 89 92	aration of Conformity (DoC), which ist of 221-8000 or http://siemens.com/bt/dow	
	DoC: No.: CED-LE3	
CE	FDUL221	Siemens Switzerland Ltd, Gubelstrasse 22 CH-6301 Zug Technical data: see doc. 008250
FDUL221 - Line tester Sinteso. Test equipr	nent for use in fire detection and fire al	arm systems installed in buildings.
2014/30/EU (EMC): EN 50130-4	4 / EN 61000-6-3 ; 2011/65/EU (RoHS)	: EN 50581 / EN 55024
The declared conformity can be seen in the EU Decla Tel. +49 89 92	aration of Conformity (DoC), which ist 21-8000 or http://siemens.com/bt/dow	
	DoC: No.: CED-FDUL221	

Details for ordering

	Туре	Item number	Designation	Weight
Line tester	FDUL221	A5Q00004397	Line tester with line connection kit FDUL221-A, power unit set FDUL221-B and carry case	1.567 kg
Accessories	-	A5Q00004142	Lithium manganese dioxide battery 9 V / 1.2 Ah	0.035 kg
Spare part	FDUL221-A	A5Q00008436	Line connection set	0.088 kg
	FDUL221-B	A5Q00008437	Power unit set	0.292 kg
	FDUL221-C	A5Q00008438	PC cable RS232 as spare part for FDUL221 with interface RS232	0.037 kg

	Туре	Item number	Designation	Weight
Detector exchanger	DX791	S54319-F6-A1	Detector exchanger	0.082 kg
Adapter	FDUD491	S54319-F18-A1	Adapter	0.034 kg

	Туре	Item number	Designation	Weight
Detector tester	RE6	BPZ:3680300001	Detector tester for smoke detectors	0.950 kg
Accessories	REF8	A5Q00011687	Test gas can	0.194 kg
	REF8-S	A5Q00011688	Test gas can	0.186 kg
	REF8-C	S54370-N2-A1	Test gas can CO	0.203 kg

	Туре	Item number	Designation	Weight
Detector tester	RE7T	S54370-S3-A1	Solo461 heat detector tester kit consisting of tester, 2 batteries, charger, cable	2.800 kg
Accessories	RE7T-A	S54370-N4-A1	Solo719 adapter for FDUM29x	0.260 kg
Spare part	RE7T-B	S54370-N5-A1	Solo760 battery for RE7T	1.090 kg
	RE7T-C	S54370-N6-A1	Solo725 charger for RE7T	1.210 kg

	Туре	Item number	Designation	Weight
Detector tester	RE8ST	S54370-S23-A1	Testifire 1001-101 ST test kit	3.470 kg
	RE8STCO	S54370-S24-A1	Testifire 2001-101 STCO test kit	3.750 kg
Capsule	RE8-S	S54370-N25-A1	TS3 smoke capsules (6 pieces)	0.079 kg
	RE8-CO	S54370-N22-A1	TS3 CO capsules (6 pieces)	0.077 kg
Accessories	RE7T-A	S54370-N4-A1	Solo719 adapter for FDUM29x	0.260 kg
Spare part	RE7T-B	S54370-N5-A1	Solo760 battery for RE7T 1	1.090 kg
	RE7T-C	S54370-N6-A1	Solo726 charger for RE7T ¹	1.210 kg

¹⁾ Compatible with RE8ST and RE8STCO

	Туре	Item number	Designation	Weight
Telescope rod	FDUM291	A5Q00004996	Telescope rod – three-part telescope with tri-oval pipes; 1.6 m / 4.2 m	1.960 kg
Spare part	-	A5Q00009787	Lever with screw and nut – flip top closure	0.023 kg
	-	A5Q00009786	Adapter with lever, screw, and nut incl. mounting and sleeve bolt	0.088 kg
	-	A5Q00009788	Small flap with screw and nut - flap closure	0.015 kg
	-	A5Q00009789	Large flap with screw and nut - flap closure	0.016 kg

	Туре	Item number	Designation	Weight
Telescope rod	FDUM292	A5Q00004997	Telescope rod – four-part telescope with round pipes; 2.1 m / 7.3 m	4.480 kg
Spare part	-	A5Q00009787	Lever with screw and nut - flip top closure	0.023 kg
	-	A5Q00009786	Adapter with lever, screw, and nut incl. mounting and sleeve bolt	0.088 kg

	Туре	Item number	Designation	Weight
Detector tester	RE10	BPZ:3685190001	Detector tester for linear smoke detectors	0.345 kg
Alarm test filter for RE10	TF04	BPZ:4931090001	Alarm test filter – absorption 77 %	0.005 kg

	Туре	Item number	Designation	Weight
Adjustment kit	FDLU291	A5Q00004905	Adjustment kit for linear smoke detector	0.840 kg
			incl. case	

	Туре	Item number	Designation	Weight
Test lamp	LE3	BPZ:3669510001	Test lamp for flame detector incl. case and charger, without battery	5.260 kg
Accessories	FA2003-A1	A5Q00019353	Battery 12 V / 7 Ah / VdS	2.293 kg
Spare part		BPZ:3679630001	Halogen lamp 12 V / 50 W	0.395 kg

	Туре	Item number	Designation	Weight
Test lamp	Stabex HF	BPZ:4620910001	Test lamp for areas at risk of explosion	0.175 kg

Applicable documents	
Document ID	Name
A6V10229261	List of compatibility (for 'Cerberus™ PRO' product line)
A6V10225323	Equipment overview Cerberus™ PRO Detector system FD720
A6V10201731	Installation Detector exchanger DX791, adapter for detector exchanger FDUD491
A6V10254740	Operating instructions Solo461 heat detector tester kit RE7T
A6V10387053	Installation RE8ST Testifire 1001-101 ST test kit, RE8STCO Testifire 2001-101 STCO test kit
A6V10260320	Operation RE7T-C Solo726 charger for RE7T-B
008250	Technical Manual Line tester FDUL221
A6V10395483	Line tester – operating instructions for electricians
007016	Technical manual Linear smoke detector FDL241-9
000257	Operating instructions Test lamp LE3
Safety data sheets	
A5Q00011687D	Safety data sheet REF8
A5Q00011688D	Safety data sheet REF8-S
A5Q00035329C	Safety data sheet REF8-C

MCL-USB adapter (radio) FDUZ227, see data sheet A6V10355605.

Issued by Siemens Switzerland Ltd Building Technologies Division International Headquarters Gubelstrasse 22 CH-6301 Zug Tel. +41 41-724 24 24 www.siemens.com/buildingtechnologies